

WDAP-C1800AX

Dual Band 802.11ax 1800Mbps Ceiling-mount Wireless Access Point w/802.3at PoE+ & 2 10/100/1000T LAN Ports



Ultra-high-speed Wi-Fi 6 Wireless LAN Solution

PLANET WDAP-C1800AX **1800Mbps Dual Band 802.11ax Wireless AP**, supporting **MU-MIMO**, **OFDMA**, **Seamless Roaming**, **Beamforming and BSS Coloring technology**, provides a maximum wireless speed of 1200Mbps in the 5GHz band and 600Mbps in the 2.4GHz band. The maximum number of client users is up to 150, ensuring more secure and robust connectivity with the adoption of Wi-Fi 6 technology.



Benefits of MU-MIMO, OFDMA, Seamless Roaming, Beamforming and BSS Coloring

The WDAP-C1800AX can be installed in public areas such as hotspots, airports and conferences as OFDMA, a multi-user version of OFDM, enables the concurrent AP to communicate (uplink and downlink) with multiple clients by assigning subsets of subcarriers called resource units (RUs) to the individual clients. With MU-MIMO and Seamless Roaming technologies, it provides a better Wi-Fi user experience, reducing the likelihood of users turning off Wi-Fi and putting more load on the cellular network. Beamforming is to improve your Wi-Fi signal when you are far away from your router. The BSS color is a numerical identifier of the BSS. 802.11ax radios are able to differentiate between BSSs using BSS color identifier when other radios transmit on the same channel.

These technologies also can solve Wi-Fi congestion issues in open work spaces and conference rooms. The WDAP-C1800AX can offer more powerful throughput coverage of up to 150 client users.

OFDMA (Orthogonal Frequency Division Multiple Access) Benefits

• Helps transmit small and large packets together to reduce bandwidth burden and improve data transmission performance

Industrial Compliant Wireless LAN

- Compliant with the IEEE 802.11a/b/g/n/ac/ax wireless technology
- Equipped with 10/100/1000Mbps RJ45 ports, and auto MDI/ MDI-X

RF Interface Characteristics

- 802.11ax 2T2R architecture with data rate of up to 1800Mbps (600Mbps in 2.4GHz and 1200Mbps in 5GHz)
- High output power with multiply-adjustable transmit power control

Multiple Operation Modes and Wireless Features

- · Multiple operation modes: AP, gateway and repeater
- Supports OFDMA (orthogonal frequency division multiple access)
- Supports MU-MIMO (multi-user multiple-input multiple-output), Beamforming and BSS Coloring
- WMM (Wi-Fi multimedia) provides higher priority to multimedia transmitting over wireless
- Coverage threshold to limit the weak signal of clients occupying session
- Real-time Wi-Fi channel analysis chart and client limit control for better performance
- Support Terminal Seamless Roaming with 802.11k, 802.11v, and 802.11r


Secure Network Connection

 Full encryption supported: WPA3 Personal, WPA2/WPA3 Personal, WPA2 Personal (AES), WPA2 Personal (TKIP), WPA2 Personal (TKIP+AES), WPA/WPA2 Personal (AES), WPA/WPA2 Personal (TKIP), WPA/WPA2 Personal (TKIP+AES), WPA2 Enterprise, WPA/WPA2 Enterprise



WDAP-C1800AX

- Transmitting data at the same time can effectively reduce the transmission delay for longer frame and low-speed transmission.
- Improves the overall traffic quality, and effectively uses bandwidth in an environment where multiple people use the Internet.
- Increases the number of devices that can be connected to the AP.
- Reduces the power consumption of the device by way of the use of low bandwidth.





- Supports 802.1Q port VLAN Supports IP/Port/MAC address/ URL filtering, DoS, SPI firewall
- · Supports DMZ and port forwarding
- · Bandwidth control per IP address to increase network stability

Easy Deployment and Management

- Supports PLANET AP Controllers in AP mode
- Easy discovery by PLANET Smart Discovery
- · Self-healing mechanism through system auto reboot setting
- · System status monitoring through remote syslog server
- Gateway mode supports PLANET DDNS/Easy DDNS, Captive
 Portal, RADIUS Server/Client

Beamforming

Beamforming is to improve your Wi-Fi signal when you are far away from your router. When you use beamforming, Wi-Fi beamforming narrows the focus of that router signal, sending it directly to your devices in a straight line, thus minimizing surrounding signal interference and increasing the strength of the signal that ultimately bring you the following benefits:

- Extend your Wi-Fi coverage
- Deliver a more stable Wi-Fi connection
- Deliver better Wi-Fi throughput
- Reduce router interference








BSS Coloring

The BSS color is a numerical identifier of the BSS. 802.11ax radios are able to differentiate between BSSs using BSS color identifier when other radios transmit on the same channel. If the color is the same, this is considered to be an intra-BSS frame transmission. In other words, the transmitting radio belongs to the same BSS as the receiver. If the detected frame has a different BSS color from its own, then the STA considers that frame as an inter-BSS frame from an overlapping BSS.



WPA3 Next Generation Security for Your WLAN Solution

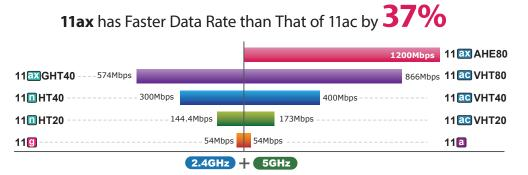
WPA3 is the next generation Wi-Fi security technology that provides the most advanced security protocol to the market. WPA3 makes your connection more secure by preventing hackers from easily cracking your password no matter how simplified the password is. WPA3 can also provide more reliable password-based authentication, so it can better protect the security of individual users.

* WDAP-C1800AX only supports WPA3-Personal.



Super Power Dual band WLAN Solution

PLANET WDAP-C1800AX, adopting the IEEE 802.11ax Wi-Fi 6 standard, provides a high-speed transmission. The maximum wireless speed in 2.4GHz band is up to 11AX of 574Mbps, and in the 5GHz band is up to 11AX of 1201Mbps. Both the 2.4GHz and 5GHz wireless connections can also be used simultaneously.



Data Transmission Rates 1800Mbps

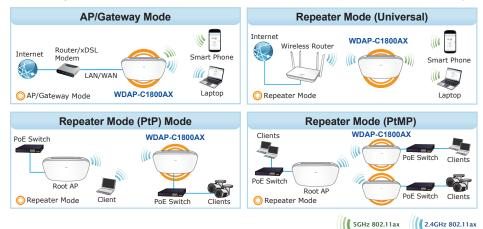


Advanced Security and Rigorous Authentication

The WDAP-C1800AX supports WPA/WPA2/WPA3 wireless encryptions, and also supports the WPA2 Enterprise, WPA/WPA2 Enterprise, which can effectively prevent eavesdropping by unauthorized users or bandwidth occupied by unauthenticated wireless access. Furthermore, any users are granted or denied access to the wireless LAN network based on the ACL (Access Control List) that the administrator pre-established.

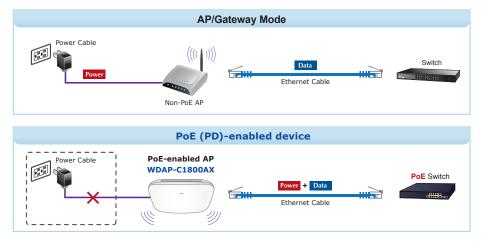
Multiple Operation Modes for Various Applications

The WDAP-C1800AX supports the simplified usage modes of AP, Gateway and Repeater, through which they provide more flexibility for users when wireless network is established. Compared with general wireless access points, the WDAP-C1800AX offers more powerful and flexible capability for wireless clients.




Ceiling-mount Design for Your Environment

With the standard IEEE802.3at Power over Ethemet (PoE) design, the WDAP-C1800AX can be easily installed in the areas where power outlets are not available. By supporting the standard IEEE 802.3at PoE PD power scheme, the WDAP-C1800AX can be powered and networked by a single UTP cable, effectively eliminating the needs of dedicated electrical outlets on the ceiling and reducing the cabling cost. Furthermore, the system administrator is able to arrange the PoE schedule of the WDAP-C1800AX by working with the managed PoE switch.



Optimized Efficiency in AP Management

The brand-new GUI configuration wizard helps the system administrator easily set up the WDAP-C1800AX step by step. Besides, the built-in Wi-Fi analyzer provides real-time channel utilization to prevent channel overlapping to assure greater performance. With the automatic transmission power mechanism, distance control and scheduling reboot setting, the WDAP-C1800AX is easy for the administrator to deploy and manage without on-site maintenance. Moreover, you can use PLANET NMS-500 or NMS-1000V AP control function to deliver wireless profiles to multiple APs simultaneously, thus making the central management simple.

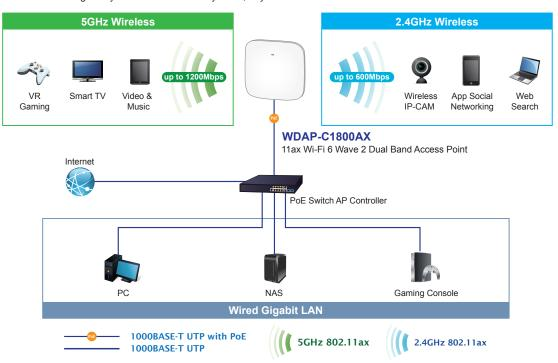




Applications

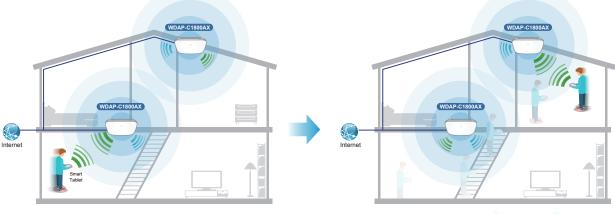
Extreme High Speed and Wi-Fi 6 Technology Make Wireless Transmission More Powerful

The WDAP-C1800AX delivers the dual band and more bandwidth to avoid signal interference and ensure the best Wi-Fi performance. It allows you to check e-mails and surf the Internet via the 2.4GHz band and simultaneously watch full high-definition (HD) video or any other multimedia application via one 5GHz band. Besides, many client users can be connected to Wi-Fi at the same time. The maximum number of client users is up to 150. Moreover, the Gigabit Ethernet port of the WDAP-C1800AX offers ultra-fast wired connections that utilize the maximum wireless bandwidth; therefore, users will experience a fast wireless speed of over 650Mbps. With the outstanding stability of high-speed wireless transmission, the WDAP-C1800AX can provide users with excellent experience in multimedia streaming with your mobile devices anywhere, anytime.



Seamless Roaming and Better Coverage

Moving between a traditional Wi-Fi AP or router and range extender, your Wi-Fi signal can experience lag or a dropped connection. With Seamless Roaming and intuitive technology, moving from room to room is never a problem now that your devices are switched to the strongest Wi-Fi signal automatically. The WDAP-W1800AX features advanced 2T2R MU-MIMO technology which reduces the effect of dead spot, so that it can get better coverage of the existing wireless network. Furthermore, the repeater mode supported by the WDAP-W1800AX helps to minimize the effort of installation, thus reducing cabling cost.



(5GHz 802.11ax (2.4GHz 802.11ax



Specifications

opeomodiene						
Product	WDAP-C1800AX					
Hardware Specifications						
	LAN					
Interfaces	2 x 10/100/1000BASE	E-T RJ45 port				
	Auto-negotiation and					
Antennas		i antenna (2.4G x2, 5G x2	2)			
Reset Button		Reset button on the rear side (Press over 5 seconds to reset the device to factory default)				
LED Indicators	Power, SYS					
Dimensions (W x D x H)	186 x 186 x 35.8 mm					
Weight	380 ± 5g					
	48V DC IN, 0.5A, IEE	E 802.3at PoE+ (WAN/Po	E were changed port)			
Power Requirements	12V DC IN, 2.0A from DC Jack (5.5 x 2.1mm)					
Power Consumption	< 15W					
Mounting	Ceiling Mount					
Wireless Interface Specifications						
	IEEE 802.11ax					
	IEEE 802.11ac					
	IEEE 802.11n					
	IEEE 802.11a					
	IEEE 802.11b					
Standard	IEEE 802.11g					
	IEEE 802.11i	_				
	IEEE 802.3 10BASE-1					
	IEEE 802.3u 100BAS	E-TX				
	IEEE 802.3ab 1000BA	ASE-T				
	IEEE 802.3x flow control					
	IEEE 802.11k, 802.11v	v, and 802.11r				
Media Access Control	CSMA/CA					
			AM / 64QAM / 256QAM, 1024QAM)			
Data Modulation	802.11ac: MIMO-OFD	0M (BPSK / QPSK / 16QA	M / 64QAM / 256QAM)			
	802.11a/g/n: OFDM (E	802.11a/g/n: OFDM (BPSK / QPSK / 16QAM / 64QAM)				
	802.11b: DSSS (DBPSK / DQPSK / CCK)					
Band Mode	2.4GHz / 5GHz concu	2.4GHz / 5GHz concurrent mode				
	2.4GHz:					
	FCC: 2.412~2.462GHz					
Frequency Range	ETSI: 2.412~2.472GHz					
	5GHz:					
	FCC: 5.180~5.240GHz, 5.745~5.825GHz					
	ETSI: 5.180~5.700GHz					
	ETSI:					
	2.4GHz: 1, 2, 3, 4, 5, 6, 7, 8, 9, 10, 11, 12, 13 (13 Channels)					
	5GHz: 36, 40, 44, 48, 52, 56, 60, 64, 100, 104, 108, 112, 116, 120,124,128,132, 136, 140 (19 Channels)					
Operating Channels	FCC:					
	2.4GHz: 1, 2, 3, 4, 5, 6, 7, 8, 9, 10, 11 (11 Channels)					
	5GHz: 36, 40, 44, 48, 52, 56, 60, 64, 100, 104, 108, 112, 116,120,124,128,132, 136, 140, 149, 153, 157,161,165					
	(24Channels)					
	5GHz channel list may vary in different countries according to their regulations.					
	FCC: up to 20 ± 1dBm					
Max. Transmit Power (dBm)						
	ETSI: < 19dBm (EIRP					
	Network Mode	Data Rate	Receive Sensitivity (dBm)			
	2.4GHz					
		1Mbps	-92			
	802.11b	11Mbps	-85			
	802.11g	6Mbps	-90			
		· · ·				
		54Mbps	-72			
Receive Sensitivity	802.11n HT20 802.11n HT40	MCS0	-88			
Construction of the second sec		MCS7	-70			
		MCS0	-86			
	802.11n HT40	MCS7	-68			
	802.11n HT40	MCS7	-68			
	802.11n HT40 802.11ax HT20	MCS0	-85			
		MCS0 MCS11	-85 -60			
		MCS0	-85			



	Network Mode 5GHz	Data Rate	Receive Sensitivity (dBm)		
	30HZ	6Mbps	-92		
	802.11a	54Mbps	-72		
		MCS0	-90		
	802.11n HT20	MCS7	-70		
		MCS0	-88		
	802.11n HT40	MCS0 MCS7	-68		
		MCS0	-90		
	802.11ac HT20	MCS7	-70		
Receive Sensitivity		MCS0	-88		
	802.11ac HT40	MCS7	-68		
		MCS0	-85		
	802.11ac HT80	MCS9	-58		
		MCS0	-88		
	802.11ax HT20	MCS11	-62		
		MCS0	-86		
	802.11ax HT40	MCS11	-58		
		MCS0	-84		
	802.11ax HT80	MCS11	-55		
Software Features					
LAN	Static IP / *Dynamic IP				
	Static IP				
WAN	Dynamic IP				
	PPPoE/PPTP/L2TP				
	Access Point				
Wireless Mode	Gateway				
	Repeater				
Channel Width	20MHz, 40MHz, 80MHz				
	WPA3 Personal, WPA2/W	PA3 Personal, WPA2 Person	al (AES), WPA2 Personal (TKIP), WPA2 Personal		
Encryption Security	(TKIP+AES), WPA/WPA2 Personal (AES), WPA/WPA2 Personal (TKIP), WPA/WPA2 Personal (TKIP+AES),				
	WPA2 Enterprise, WPA/WPA2 Enterprise				
	Enable/Disable SSID Broadcast				
Wireless Security	Wireless Max. 32 MAC address filtering				
	User Isolation				
Max. SSIDs	8 (4 per radio)				
Max. Clients	150 (100 is suggested, depending on usage)				
Wireless QoS	Supports Wi-Fi Multimedia (WMM)				
	Auto Channel Selection				
	5-level Transmit Power Control Max (100%), Efficient (75%), Enhanced (50%), Standard (25%) or Min (15%)				
	Client Limit Control, Coverage Threshold				
Wireless Advanced	*Wi-Fi channel analysis chart				
	Seamless Roaming				
	Beamforming				
	BSS Coloring				
	Device status, wireless client List				
Status Monitoring	PLANET Smart Discovery				
	*DHCP client table				
	System Log supports remote syslog server				
VLAN	*IEEE 802.1Q VLAN (VID:				
	*SSID-to-VLAN mapping to				
Self-healing	Supports auto reboot settings per day/hour				
	Remote management through PLANET DDNS/ Easy DDNS				
	Configuration backup and restore				
Management	Supports UPnP				
	Supports IGMP Proxy				
	Supports PPTP/L2TP/IPSec VPN Pass-through				
	Supports Captive Portal, RADIUS Server/Client Applicable controllers: NMS-500, NMS-1000V, *PLANET CloudViewer				
Central Management					



Environment & Certification		
Temperature	Operating: -20~ 55 degrees C Storage: -40 ~ 70 degrees C	
Humidity	Operating: 10 ~ 90% (non-condensing) Storage: 5 ~ 90% (non-condensing)	
Regulatory	CE, RoHS	
Remarks [*]: The feature will be supported through firmware/system upgrade.		

Ordering Information

	Dual Band 802.11ax 1800Mbps Ceiling-mount Wireless Access Point w/802.3at PoE+ and
WDAP-C1800AX	2 10/100/1000T LAN Ports

Related Wireless Products

WDAP-C7210E	1200Mbps 802.11ac Wave 2 Dual Band Ceiling-mount Wireless Access Point w/802.3at PoE+ and 2 10/100/1000T LAN Ports
WDAP-W1200E	Dual Band 802.11ac 1200Mbps Wave 2 In-wall Wireless Access Point (EU Type, 802.3at PoE, 3 x 10/100/1000T LAN Ports, 1 x RJ11 Port)
WDAP-850AC	Dual Band 802.11ac 1200Mbps Wave 2 Outdoor Wireless AP (IP67, 802.3at PoE+, 4 x N-type connectors)
NMS-500	Enterprise-class Universal Network Management Controller - 500 nodes, 5 10/100/1000T LAN Ports
NMS-1000V-12	Universal Network Management Controller with 12" LCD Touch Screen 1024 Nodes, 2 10/100/1000T LAN Ports
NMS-1000V-10	Universal Network Management Controller with 10" LCD Touch Screen 1024 Nodes, 2 10/100/1000T LAN Ports

PLANET Technology Corporation

 11F., No.96, Minquan Rd., Xindian Dist., New Taipei City 231,

 Taiwan (R.O.C.)

 Tel: 886-2-2219-9518

 Fax: 886-2-2219-9528

 Email: sales@planet.com.tw

 www.planet.com.tw

FCCE

WDAP-C1800AX

PLANET reserves the right to change specifications without prior notice. All brand names and trademarks are property of their respective owners. Copyright © 2022 PLANET Technology Corp. All rights reserved.